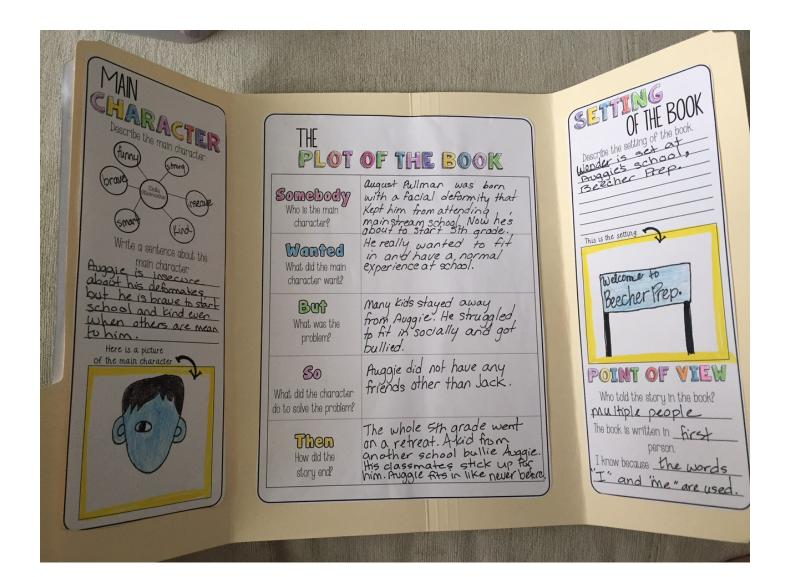


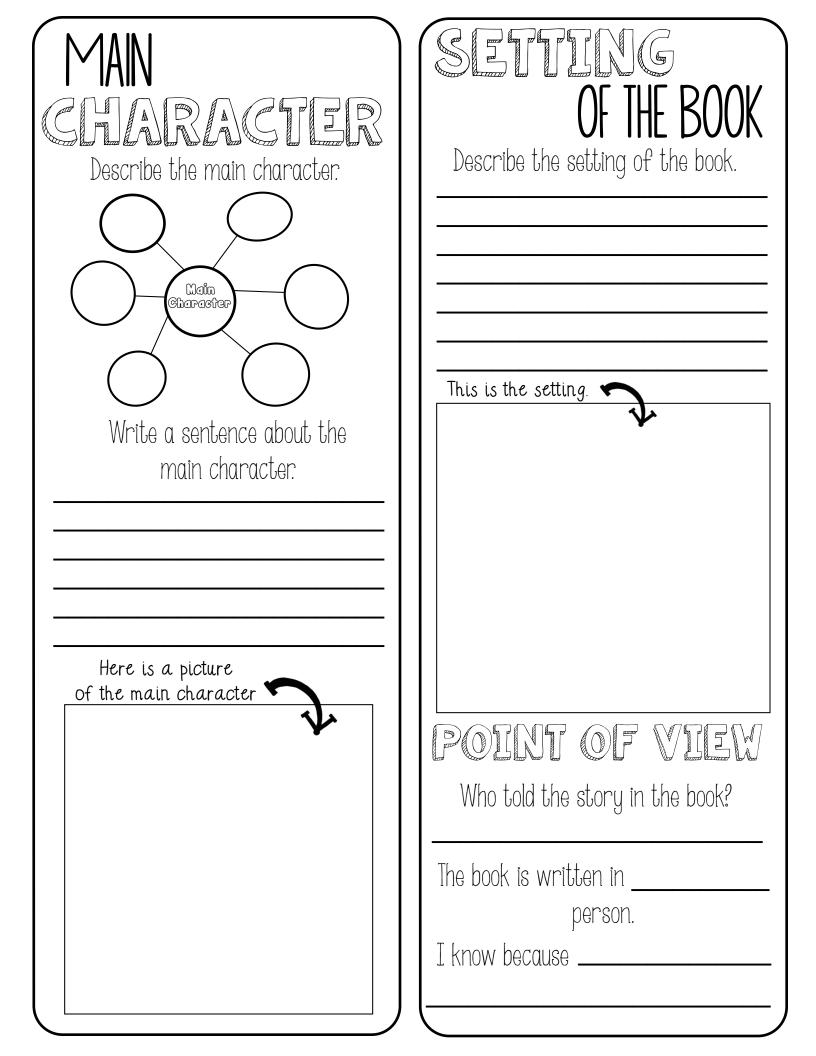


## DiRections: Completely open up a file folder. Fold the two ends evenly in towards the crease. You will be able to open two flaps.



| MY<br>BOOK REPORT<br>BY |   |
|-------------------------|---|
| Book Title:             |   |
|                         |   |
| This is the book        | ļ |

|    | MY<br>FAVORTIE<br>PART |  |
|----|------------------------|--|
| _  |                        |  |
|    |                        |  |
|    | This is a picture      |  |
| of | my favorite part.      |  |
|    |                        |  |
|    |                        |  |

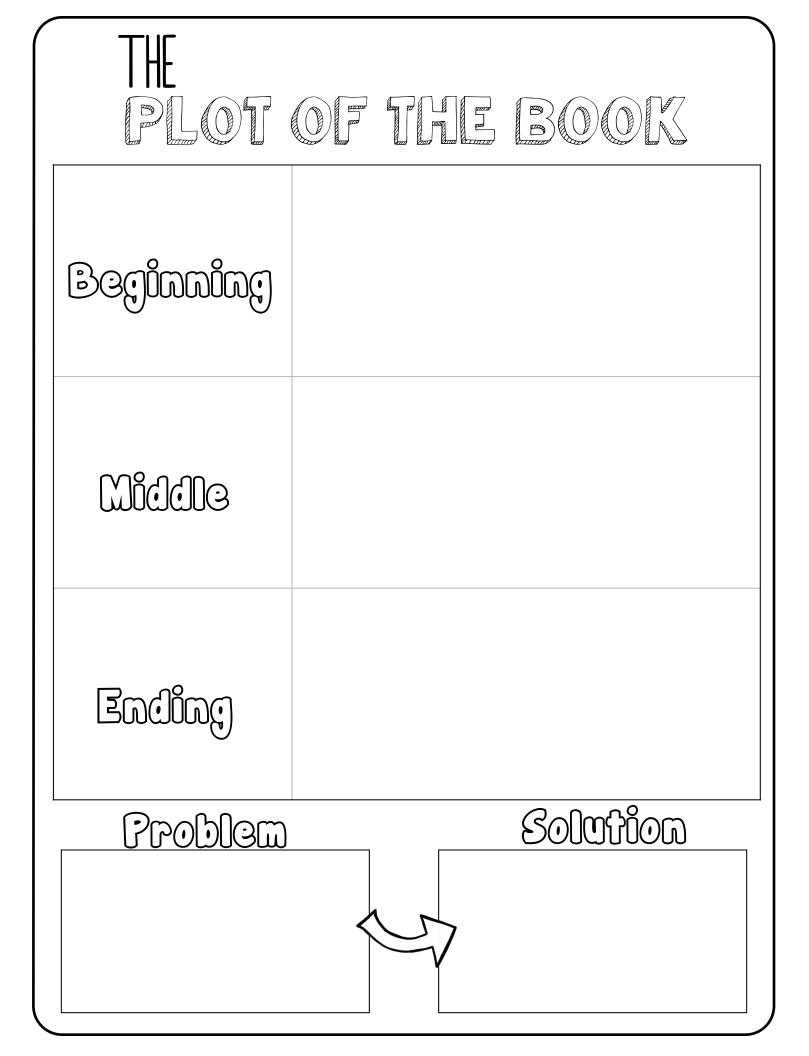


A Note to the teacher...


The following plot pages are not meant to all be used in the student's flip flap folder. Choose the one that is most appropriate for your class or use them to differentiate.

## THE PLOT OF THE BOOK

| Somebody<br>Who is the main<br>character?                |  |
|--|--|
| Wonfed<br>What did the main<br>character want?           |  |
| Boff<br>What was the<br>problem?                         |  |
| So<br>What did the character<br>do to solve the problem? |  |
| Then<br>How did the<br>story end?                        |  |







## Thank You for purchasing this product!



Terms of Use:

Each page of this document is copyrighted. You may not claim any part of this document as your own.

This document is designed for personal use in one classroom

only Please purchase additional licenses for use in multiple classrooms.



